HIV

Thank you for submitting information on what your agency is doing regarding HIV in Nevada. Your feedback is important.

This form will take between 20-60 minutes to complete, depending on your agency's level of involvement. While we recommend completing the form in one sitting, you can close the link and return to it at a later point if you're using the same computer.

This form will be collecting data from all of 2018. Starting in 2019, you will be asked to submit data reports quarterly.

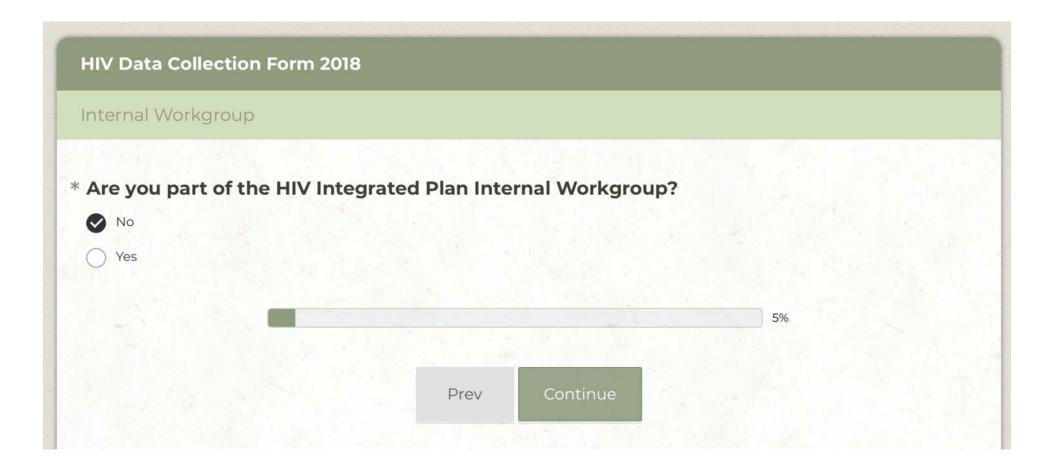
If you have any questions, please contact Kelly Morning, kmorning@unr.edu.



Contact Information

* Please provide the following Contact Information

Name	Kelly Morning	
Organization	University of Nevada, Reno	
Zip Code	89557	
Email Address	kmorning@unr.edu	
Phone Number	7759978494	
		4%
	Prev Continue	



HIV Testing

Does your organization provide HIV Testing?



Yes

Integrated Plan: Ola. Strategy 1: Increase number of high-risk people tested in Nevada, based on data.

		29%
Prev	Continue	

HIV Testing-Locations

Total number of HIV tests your organization conducted in 2018:

Of the HIV test your organization conducted, how many were positive?

Integrated Plan: Ola. Strategy 1: Increase number of high-risk people tested in Nevada, based on data.

		31%
1.1.1.1	12. 534	
Prev	Continue	

HIV Testing- Rapid Testing

Does your organization offer rapid testing?

No, we do not offer rapid testing

) Yes, we offer rapid testing

Integrated Plan: Ola. Strategy 3: Increase the number of rapid HIV testing locations available in Nevada

	1.77.7		
	Prev	Continue	

Harm Reduction

Does your organization participate in any harm reduction programs? (i.e. condom distribution, syringe service programs, etc.)



Yes

Integrated Plan: O1b Strategy 3: Provide community-wide harm reduction strategies, including condoms and other harm reduction materials availability and utilization



HIV Data Collection Form 201	HIV Data	a Collect	tion Fo	orm 201
-------------------------------------	-----------------	-----------	---------	---------

Harm Reduction- Condoms

How many locations does your organization distribute condoms from?

) We do not distribute condoms

Only our main facility

) Various locations throughout the community. Please identify how many locations.

Integrated Plan; Olb Strategy 3: Provide community-wide harm reduction strategies, including condoms and other harm reduction materials availability and utilization

How many total condoms did your organization distribute in 2018?

2000

Integrated Plan: Olb Strategy 3: Provide community-wide harm reduction strategies, including condoms and other harm reduction materials availability and utilization

Harm Reduction ← PAGE NAME

Does your organization participate in any harm reduction programs? (i.e. condom distribution, syringe service programs, etc.)



Yes

Integrated Plan: Olb Strategy 3: Provide community-wide harm reduction strategies, including condoms and other harm reduction materials availability and utilization



Harm Reduction

Does your organization participate in any harm reduction programs? (i.e. condom distribution, syringe service programs, etc.)





Integrated Plan: Olb Strategy 3: Provide community-wide harm reduction strategies, including condoms and other harm reduction materials availability and

			58%
	Prev	Continue	
		*	

O1b Strategy 3: Provide community-wide harm reduction strategies, including condoms and other harm reduction materials availability and utilization

Timeframe	Responsible Parties	Activity/Intervention	Target Population	Resources needed to implement activity	Metrics
2017-2021	NDPBH Local Health Districts	Explore condom need in community for priority populations	Priority populations	Condoms Community partners for distribution	# and locations distributed
2017-2021	NDPBH Local Health Districts CBOs	Identify places where free condoms are most needed	Priority populations	Staff time Community partners, businesses	# and locations distributed
2017-2018	NDPBH Local Health Districts CBOs	Identify where people can buy condoms	Priority populations	Staff time Website	Resource guide posted on website
2017-2019	NDPBH Local Health Districts CBOs	Explore different pathways to acquiring condoms (i.e. working with manufacturers to get cheaper condoms for people to buy)	Condom manufacturers Priority populations	Staff time Collaborators	
2017-2021	NDPBH Local Health Districts CBOs	Awareness campaign about ability to get condoms through Medicaid	Medicaid clients	Materials Staff time	Distribution information regarding reach of campaign
2017-2018	NDPBH Local Health Districts	Increase accessibility by creating an online application to map free and purchased condom locations in Nevada	Priority populations	App developer	App created # of app users
2017-2018	NDPBH Local Health Districts	Provide capacity building assistance for the implementation of syringe services programs (SSP)	IDU	Staff time	# of CBOs trained; SSP launched in Southern Nevada

Nevada Integrated HIV Prevention and Care Plan 2017-2021

Harm Reduction-SSP

Please enter a comment.

Did your organization expand syringe services to centers for harm reduction, syringe exchange, or wound care?

No, we have not expanded syringe service centers

Yes, please identify how many centers are established

Integrated Plan: Olb Strategy 3: Provide community-wide harm reduction strategies, including condoms and other harm reduction materials availability and utilization

If yes, how many IDU clients were served in 2018?

) Does not apply

Yes, number (x) of IDU clients served in 2018



 \checkmark

0

Harm Reduction-SSP



- No we have not expanded syringe service centers
 - Yes, please iden. y how many centers are established
 - TEXT BOX WAS LEFT BLANK

Integrated Plan: Olb Strategy 3: Provide community-wide harm reduction strategies, including condoms and other harm reduction materials availability and utilization

If yes, how many IDU clients were served in 2018?

-) Does not apply
- Yes, number (x) of IDU clients served in 2018
 - 300


Treatment and Care- Refugee

Does your organization link HIV+ individuals from refugee populations with local clinics to provide a continuity of care?

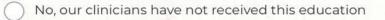
No, we do not link HIV+ individuals ← LOTS OF NO? THAT'S OKAY!

Yes, how many went to their first visit in 2018.

Integrated Plan: O2a Strategy 2: Link hard-to reach populations to providers to provide continuity of care for PLWH



Have the clinicians at your organization received education to do at least 2 viral load test per year?



) Yes, (x) of clinicians who educated

← NUMBER BOX

Integrated Plan: O2c. Strategy 3 Educate both client and provider stakeholders regarding the importance of routine viral load testing and tracking of viral load data

Does your organization provide community education about viral load data?

) No, we do not offer viral load education

Yes (please describe the materials used, campaigns, events, etc in 2018).

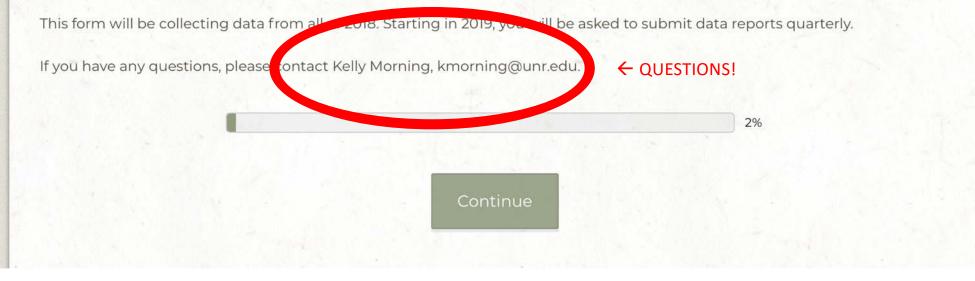
← DETAILS BOX

Integrated Plan: O2c. Strategy 3 Educate both client and provider stakeholders regarding the importance of routine viral load testing and tracking of viral load data

HIV

Thank you for submitting information on what your agency is doing regarding HIV in Nevada. Your feedback is important.

This form will take between 20-60 minutes to complete, depending on your agency's level of involvement. While we recommend completing the form in one sitting, you can close the link and return to it at a later point if you're using the same computer.



Practice Form

QR Code



Web Link:



www.surveymonkey.com/r/HIV18practice

DATA FROM PRACTICE FORM WILL NOT BE SAVED